



Goal: To hear the message of Isaiah that God will bring God's people home.

RECOGNIZING GOD'S GRACE ...

... In Isaiah 40:3-11

The Advent season is a time of anticipation. We will celebrate the coming of God's Messiah, Jesus Christ. Old Testament prophets record what God will do, and—we believe has done in sending Jesus Christ.

To the people of Israel in exile in foreign Babylon, the prophet Isaiah proclaims good news. God is preparing a road to lead the people home from exile. Then "the LORD's glory will appear, / and all humanity will see it together" (v. 5, CEB). What an incredible promise! Human life is like "grass," it "dries up," and withers away. But believe that "our God's word / will exist forever" (v. 8). God will lead the people tenderly: "like a shepherd, God will tend the flock; / he will gather lambs in his arms / and lift them onto his lap" (v. 11).

People who have been forced to live in a foreign place will have a homecoming established by God. By God's grace, the people will be led along the road to their land. They will be liberated and rescued by God's tender, loving grace. Imagine the gratitude for this precious promise! In Advent, God's grace and our gratitude are focused on the coming of Jesus Christ.

... In Your Children's Experiences

Waiting for Christmas is sometimes hard for children because of the Santa culture in which we live. Helping them participate in the season of Advent, which requires both waiting and preparing for Christmas, is a good spiritual practice. In this second Sunday of Advent, we continue to learn about the prophet Isaiah. Hearing the story of his words of promise to the Israelites, who were away from their home, will have some immediate connections for children. They will be able to tell stories about being away from home and what they looked forward to when they returned.

... In Your Relationships with the Children

Lighting the candles in the Advent wreath each week provides a moment for pausing and hearing the story from the prophets, old stories that still have meaning for us today. Children in your group may know about people who are homeless, especially if your church supports people with a place to stay and warm meals in the winter. Helping them connect with contemporary stories of being away from home will deepen their understanding of the longing of the Israelites to go home. Just like the Israelites, the parents of Jesus wandered, looking for a home where Jesus could be born.

> Dear God, when I feel homeless or homesick, reassure me of your commitment to be home for the children and for me. Amen.



December 4, 2022



Supplies

Music & Melodies (MM) 2022-2023

Stories, Colors & More (SCM) i-iv, 1, 1a, 14, 15

basic supplies (see p. vii)

e-book or story audio (see p. vii)

purple cloth

Advent wreath with four battery-operated candles

20-ft. piece of differentcolored yarn for every two or three children

Responding

Claiming

copies of Grace Notes (GN) 1 on card stock

Offering

celery, peanut butter or spreadable cheese. raisins, table knives

Extra

copies of GN 2, salt or sand

GATHERING IN GOD'S GRACE

Before the children arrive, post **SCM i-ii**, "Your Visual Schedule." Cut out and glue the arrow marker on a clothespin. Use the schedule to provide clear expectations and a visual cue for the group.

See **SCM iii-iv** for the key to icons (for example, **6 1**) and ways to adapt for children who have special needs or disabilities.

"Offering God's Grace" and "Extra Activity" require more prep.

Welcoming and Preparing



Greet the children by name and with the words, "The grace of Christ be with you." Prompt the children to respond with the same words. Invite children to help set the scene. This is the second Sunday of Advent. Provide a Bible, a purple cloth, and an Advent wreath with four battery-operated candles.

Ask some children to help prepare today's "Responding in Gratitude" activities and suggest that one or two prepare to lead today's singing.

Ask the children to imagine how far their homes are from the church building. Ask them to imagine that many obstacles keep them from getting home. Ask them to name possible obstacles. Accept all responses. Wonder together how it feels if you can't get home.

Display **SCM 1a** and ask the children to describe what they see. Ask them to imagine how it would feel to have your home in a desert. Ask them to imagine what it takes to build a road through a desert. Wonder together why roads are important and how they help us live.

Singing and Praying



Invite the children to gather around the Advent wreath. Consider darkening the room for the prayer.

Sing the first two verses of "God, We Sing"—MM 7; SCM 15. Turn on two candles. Remind the children that the candlelight is a reminder of God's presence and Jesus as the light of the world.

If the room is darkened, turn on the lights after the first line of the prayer. Pray:

Dear God of the light, we praise you today for bringing light to the world. We go on many roads to go many places. You guide us around the bends, you strengthen us going uphill, you comfort us over the bumps. Thank you, God, for always bringing us home. Amen.

• Activity during times of transition can lend focus to children. Challenge them to lift one foot and balance. See how long they can stand on that foot and then switch feet.



December 4, 2022



Preparing to Hear the Story



Help children explore what it means to make a straight path by observing the difference between a cluttered path and a clear path. Using furniture and objects found in your room, have the children build an obstacle course. Then have them take turns finding a path through the obstacles.

If your group enjoys competition, form teams and see which group can make it through the obstacle course (without knocking anything down) the fastest. Ask how God's ways are like a straight path.

Tell the children that today's story is about a prophet who told people to make a road for God. Isaiah was writing when the Israelites were in exile thousands of years ago. They had been conquered and sent far away from their homes to live in Babylon. There were many miles between Jerusalem and Babylon.

Hearing the Story

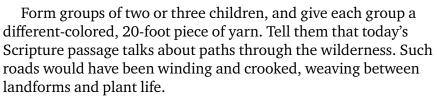


Invite a child to find Isaiah 40 in the Bible and place the open Bible on the worship table. Read **SCM 1** or use the story audio. Conclude by saying, "Word of wisdom, Word of grace," and prompt the children to say, "Thanks be to God."

Read the story again, pausing after each paragraph. Invite the children to express, with their face and motions, how they imagine the Israelites may have felt.


Reflecting on God's Grace





Invite the groups to create winding pathways through your room from one end to the other. The paths need to be in clear floor space, not through furniture. When they have finished their paths, have them exchange with another group and follow each other's pathways.

Once everyone has had a chance to walk the winding paths, ask a person to stand on one end of one of the pieces of yarn. Once the person is standing on it, pull the piece of yarn out of its winding path until it is straight and taut across the floor. Wonder together why Isaiah's message from God is that God will make the crooked paths straight. Ask them what they think is the hope that the message gives the people.





December 4, 2022



Singing

Play and sing "O Come, O Come, Emmanuel"—MM 6; SCM 14—to remember the Jewish people's hope that the waiting would be over and God's promise would come true.

Help the children understand the line, "ransom captive Israel, that mourns in lonely exile here." Remind the children that the prophet Isaiah had shared God's message of hope when the people were far from home in a foreign land. This line reminds us of that part of the Israelite people's story and their desire to be saved.

Turn off the candles.

RESPONDING IN GRATITUDE

Select activities appropriate for your group and for the time available.

Claiming God's Grace



Ask the children to recall a difficult or unfamiliar situation and consider the following questions:

- ▶ What would make the situation easier?
- ▶ What would make you feel better?
- ▶ What promise could you rely on?

Form pairs of children and hand out card-stock copies of **GN 1** to each group. Provide crayons and scissors. Ask the children to create finger puppets to tell their stories, using as many characters (finger puppets) as they need. Have them cut out the small circles and insert fingers as legs. Invite the pairs to take turns presenting their finger-puppet stories to the rest of the group.

Celebrating God's Grace



Form three groups and give each group play dough. Have the children work together to create the following:

Group 1: a landscape with a road that bends and winds

Group 2: a landscape with a road and at least two hills

Group 3: a landscape with a bumpy road

Afterward, invite the children to talk about their roads and explain the techniques they used to shape the clay. Have each group move to a different landscape and make that path smooth and straight. Ask:

- ▶ What did you do to make the path smooth and straight?
- ▶ How can we make difficult or unfamiliar times easier for others?



December 4, 2022

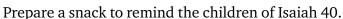


Some children who have tactile sensitivities find working with clay or play dough unpleasant. Consider providing an option such as drawing.



Offering God's Grace





Being mindful of allergies, invite children to wash their hands and prepare "filled valleys" by using a knife to spread cheese or peanut butter on a piece of celery. They can add "rocks" to the valley by placing raisins on the filling and then smooth the way by pressing them into the filling.

Talk with children about special foods their families make to prepare for Christmas. Wonder together about how such treats might remind people that something special will be happening soon.

Encourage the children to make extra snacks they can give to others, to share God's promise to bring everyone home when they feel lost.

A You can adapt an activity by process, product, or environment—the way that something is done, what is done, or the setting in which it is done. Giving extra support in the completion of a task is an example of changing the process; having children make something different is an example of changing the product.



Extra Activity



Cover the tables where the children are working with newspaper or mural paper. Provide a copy of **GN 2** and glue for each child. Pour salt or sand on paper plates for the children to share.

Tell the children that one way to pray is to meditate or think deeply in silence. A finger labyrinth is a tool that helps a person focus. For each child, put a thin layer of white glue on only the gray area of the labyrinth. Have the children sprinkle the salt or sand over the glue. Show them how to lift the paper gently and tap off the excess salt or sand. Allow time for the labyrinth to dry.

Encourage the children to try following the path into the center and back out of their finger labyrinth. Wonder about making paths:

- ► Have you ever walked along a path?
- ▶ What kinds of paths have you seen?
- ▶ How do you think the path was made?
- ▶ How can you make a path for Jesus in your life?



December 4, 2022





Ask parents and caregivers for their email addresses so you can send the Grace Sightings link, or invite them to visit gracesightings.org. Remind the parents and caregivers about the e-book and story audio (see p. vii).

LOVING AND SERVING GOD

Invite the children to gather, and lead them in cleaning the worship space.

Invite the children to collect the yarn used in "Reflecting on God's Grace" and wind the strands together to make one solid path. Ask everyone to stand on the path.

End the session with each child becoming a messenger of good news. Have the children point their hands and fingers in different directions and say, "Peace be with you and you and you!" As they say this, encourage them to point in many different directions to include the whole group in their departing message of peace.

Challenge them to look for opportunities to walk God's path this week.

